# PhytoKeys

**Research Article** 

# A new species of *Hiptage* (Malpighiaceae) from northwest Yunnan (China) based on molecular and morphological data

Tong-Tong Zhang<sup>1\*</sup>, Shu-Yun Yang<sup>1\*</sup>, Ke Tan<sup>2</sup>, Ming-Xun Ren<sup>1</sup>

- 1 Key Laboratory of Genetics and Germplasm Innovation of Tropical Special Forest Trees and Ornamental Plants, Ministry of Education, Hainan University, Haikou 570228, China
- 2 Guangxi Key Laboratory of Plant Conservation and Restoration Ecology in Karst Terrain, Guangxi Institute of Botany, Guangxi Zhuang Autonomous Region and Chinese Academy of Sciences, Guilin 541006, Guangxi, China

Corresponding authors: Ke Tan (tank0507@126.com); Ming-Xun Ren (renmx@hainanu.edu.cn)

#### Abstract

*Hiptage stenopterum* K.Tan & M.X.Ren, a new species of *Hiptage* collected from a deep valley close to the Nujiang Gorge, northwest of Yunnan Province, China, is described and illustrated based on molecular and morphological data. The new species was found isolated in an entrenched valley of the Laowo River, a tributary of the Nujiang River, at the northern edge of the distribution range of the genus. *H. stenopterum* shares some morphological similarities with the narrowly endemic *H. incurvatum* and *H. lushuiensis*. However, *H. stenopterum* is easily distinguished by its oblanceolate lateral wing of winged mericarp, 10 to 12 calyx glands, and branchlets densely rusty tomentose. The new species status is also supported by molecular phylogenetic analyses based on nuclear ribosome internal transcribed spacer (nrITS), which showed distinct systematic boundaries from the most morphologically similar species, *H. incurvatum* and their morphological relatives, *H. lushuiensis*.

Key words: flora of Yunnan, Hengduan Mountains, Hiptage, Malpighiaceae, taxonomy

# Introduction

*Hiptage* Gaertn. (Gaertner 1791) is a large genus of Malpighiaceae, currently comprising ca. 40 species of woody shrubs or lianas growing at shrub forests or valleys on limestone hills or riverbanks of tropical Asia, such as Indo-China Peninsular, Malay Archipelago and Southern China (Sirirugsa 1991; Hô 1992; Srivastava 1992; Chen and Funston 2008; Ren 2015; Yang et al. 2018; Tan et al. 2019; Dong et al. 2020; Wei et al. 2022). *Hiptage* is derived from the Greek hiptamai, which means "to fly" and refers to its unique three-winged fruit. Such three-winged fruit means it is easily dispersed over long distances, explaining its widespread distribution in tropical Asia (Sirirugsa 1991; Srivastava 1992; Hô 1992; Chen and Funston 2008). Nonetheless, most species of this genus are narrow and endangered endemics, especially in the ravine and mountain peaks, such as *H. multiflora* F.N.Wei, *H. lushuiensis* S.P.Dong, K.Tan & M.X.Ren, and *H. incurvatum* K. Tan & M.X. Ren (Wei 2018; Tan et al. 2019; Dong et al. 2020). In recent years, five new species of *Hiptage* have been described. One species



Academic editor: Rafael F. Almeida Received: 20 May 2023 Accepted: 22 August 2023 Published: 4 September 2023

**Citation:** Zhang T-T, Yang S-Y, Tan K, Ren M-X (2023) A new species of *Hiptage* (Malpighiaceae) from northwest Yunnan (China) based on molecular and morphological data. PhytoKeys 232: 45–57. https://doi. org/10.3897/phytokeys.232.106675

**Copyright:** © Tong-Tong Zhang et al. This is an open access article distributed under terms of the Creative Commons Attribution License (Attribution 4.0 International – CC BY 4.0).

<sup>\*</sup> The authors contributed equally to this paper.

was found in Southern India (Sujana and Vadhyar 2020), and four were collected in Southwestern China (Yang et al. 2018; Tan et al. 2019; Dong et al. 2020).

*Hiptage* is currently classified within the Tetrapteroid clade, which is among the ten primary lineages identified for Malpighiaceae (Davis and Anderson 2010). Within that phylogenetic framework, *Hiptage* included six species and was resolved as closely related to *Flabellariopsis* R.Wilczek, a genus endemic to Africa. *Hiptage* and *Flabellariopsis* comprise a clade with weak support, sister to the Neotropical genus *Carolus* W.R.Anderson (Davis and Anderson 2010). Despite relying on a single marker (ITS) and yielding mainly weakly supported clades, recent molecular phylogenies of *Hiptage* indicate that *H. stellulifera* Arènes stands as the basal group within the genus (Tan et al. 2019; Almeida and van den Berg 2022).

During our fieldwork in the Hengduan Mountains, northwest of Yunnan Province, China, we collected specimens from a population of a distinct morphotype of *Hiptage* growing on a hillside in the valley of Laowo River, close to the Nujiang Gorge. After detailed analyses of morphological characters and molecular data of individuals from this population, we found out that this population is most morphologically similar to *H. incurvatum* and *H. lushuiensis*. But it differs in the number of calyx glands and the morphology of mericarp wings, both of which are critical morphological traits for species taxonomy in *Hiptage* (Chen and Funston 2008; Ren 2015). Therefore, we describe it as a new species, depicted and illustrated here.

# **Materials and methods**

# Taxonomy

Measurements and observations of morphological characters of the new species were based on fresh and herbarium specimens. Each character was measured across five individuals. Photographs of fresh plants and floral characteristics were taken in the field. The new species was compared with all type specimens of *Hiptage* in morphology from protologues and specimens in the herbarium (at the herbaria IBK, KUN, and IBSC). Images of type specimens of all *Hiptage* species were consulted from JSTOR Global Plants (http://plants. jstor.org), the Chinese Virtual Herbarium (http://www.cvh.ac.cn), and taxonomic literature (e.g., Yang et al. 2018; Tan et al. 2019; Dong et al. 2020). The morphological terminology follows Niedenzu (1924), Jacobs (1955), Anderson et al. (2006), Chen and Funston (2008), Ren (2015), and Almeida and Morais (2022). The conservation status assessments of the new species *H. stenopterum* were based on the International Union for Conservation of Nature guidelines (IUCN 2022).

# **Phylogenetic analysis**

To verify the taxonomic status of the new species within *Hiptage*, we conducted a phylogenetic analysis using the nuclear ribosomal internal transcribed spacer (ITS) region. We downloaded ITS sequence data for 42 samples from GenBank (Table 1) encompassing 16 species of *Hiptage* and, based on the study of Almeida and van den Berg (2022), four species from the Tetrapteroid

clade serving as outgroups [i.e. Callaeum psilophyllum (A.Juss.) D.M.Johnson, Heteropterys brunnea R.Sebast. & Mamede, Niedenzuella multiglandulosa (A. Juss.) W.R.Anderson and N. stannea (Griseb.) W.R.Anderson] (Table 1). Dried leaf material of the proposed new species was collected from the type locality in a valley of the Laowo River, close to Lushui City (Yunnan, China). Five samples from the new species and three samples from *H. lushuiensis* were newly sequenced in this study to provide molecular evidence (Table 1). Total genomic DNA was isolated from dried leaf samples using a CTAB protocol adapted from Doyle and Doyle (1987). PCR amplification, in 25 µl reactions, comprised 1 µl of sample DNA, 12.5 µl of 2× Taq PCR Master Mix (Aidlab Biotechnologies Co. Ltd), 1µl of each primer (10 µmol/ml), with double distilled water making up the remainder. Amplification of the ITS region utilized primers ITS17SE and ITS26SE as per Sun et al. (1994). The amplification regime involved a 5 min initial denaturation at 94 °C, then 35 cycles of 40s at 94 °C, 20s at 69 °C, 1 min at 72 °C, and concluded with a 10 min extension at 72 °C. The resulting PCR products were bidirectionally sequenced on an ABI3730XL platform.

| Species                             | Locality  | GenBank<br>Accession | Voucher Number                                   |  |
|-------------------------------------|---|----------------------|--|--|
| Hiptage benghalensis (L.)<br>Kurz   | Yangjie, Yunnan, China                              | MH718400             | M. X. Ren & L. Tang 128 (HUTB)                   |  |
|                                     | Menglian County, Yunnan, China                      | MH718422             | S. P. Dong 131 (HUTB)                            |  |
|                                     | Daxin County, Guangxi, China                        | MH718414             | K. Tan & S. P. Dong 95 (HUTB)                    |  |
|                                     | Lekang County, Guizhou, China                       | MH718415             | K. Tan, S. P. Dong, & M. X. Ren 82 (HUTB)        |  |
|                                     | Singapore   | MH718399             | T. W. Yam 3334 (HUTB)                            |  |
|                                     | Phatthaya, Thailand                                 | MH718408             | K. Tan, S. P. Dong, & M. X. Ren 3344 (HUTB)      |  |
|                                     | Chiangmai, Thailand                                 | MH718410             | K. Tan, S. P. Dong, & M. X. Ren 3336 (HUTB)      |  |
| H. multiflora F.N.Wei               | Nonggang National Nature<br>Reserve, Guangxi, China | MH718424             | K. Tan & S. P. Dong 52 (HUTB)                    |  |
| H. stenopterum<br>K. Tan & M.X. Ren | Lushui City, Yunnan, China                          | OQ968812             | tank 190402001 (HUTB)                            |  |
|                                     |   | OQ968813             | _  |  |
|                                     |   | OR417356             | 23tk041401(IBK)                                  |  |
|                                     |   | OR417357             | 23tk041402(IBK)                                  |  |
|                                     |   | OR417358             | 23tk041403(IBK)                                  |  |
| H. incurvatum<br>K. Tan & M.X. Ren  | Pingpo Town, Yunnan, China                          | MK967956             | K. Tan, H. L. Zheng, & M. X. Ren 201903309 (HUTB |  |
|                                     |   | MK967957             | K. Tan, H. L. Zheng, & M. X. Ren 201903310 (HUTB |  |
|                                     |   | MK967958             | K. Tan, H. L. Zheng, & M. X. Ren 201903305 (HUTB |  |
|                                     |   | MK967959             | K. Tan, H. L. Zheng, & M. X. Ren 201903306 (HUTB |  |
| H. monopteryx Sirirugsa             | Phatthaya, Thailand                                 | MH718407             | K. Tan, S. P. Dong, & M. X. Ren 3337 (HUTB)      |  |
| H. marginata Arènes                 | Hue, Vietnam  | MH718413             | K. Tan & Q. Yang 3363 (HUTB)                     |  |
| H. detergens Craib                  | KuiBuri, Thailand                                   | MH718404             | K. Tan, S. P. Dong, & M. X. Ren 3328 (HUTB)      |  |
|                                     | Sam Roi Yot, Thailand                               | MH718405             | K. Tan, S. P. Dong, & M. X. Ren 3326 (HUTB)      |  |
| H. lucida Pierre                    | Phatthaya, Thailand                                 | MH718406             | K. Tan, S. P. Dong, & M. X. Ren 38 (HUTB)        |  |
|                                     | Xishuangbanna, Yunnan, China                        | MH718418             | Z. N. Qian & S. P. Dong120 (HUTB)                |  |
| H. subglabra Arènes                 | Nui Chua National Park, Phan<br>Rang, Vietnam       | MH718427             | K. Tan & S. J. Ling 3364 (HUTB)                  |  |
| H. bullata Craib                    | Lampang, Thailand                                   | MH718412             | K. Tan, S. P. Dong, & M. X. Ren 3320 (HUTB)      |  |

Table 1. Taxa, GenBank accession numbers, voucher numbers of Hiptage used in this study.

| Species  | Locality                                      | GenBank<br>Accession                      | Voucher Number                                     |  |
|--|---|---|--|--|
| H. minor Dunn  | Lekang County, Guizhou, China                 | MH718398                                  | K. Tan, S. P. Dong, & M. X. Ren 79 (HUTB)          |  |
|  | Wenshan City, Yunnan, China                   | MH718423                                  | K. Tan, S. P. Dong, & M. X. Ren 94 (HUTB)          |  |
|  | Lushui City, Yunnan, China                    | MH718401                                  | K. Tan, S. P. Dong, & M. X. Ren 88 (HUTB)          |  |
| <i>H. ferruginea</i><br>Y.H.Tan & Bin Yang             | Xishuangbanna, Yunnan, China                  | MH718402                                  | S. P. Dong 116 (HUTB)                              |  |
|  | Xishuangbanna, Yunnan, China                  | MH718403                                  | S. P. Dong 117 (HUTB)                              |  |
| H. pauciflora<br>Y.H.Tan & Bin Yang                    | Menglian County, Yunnan, China                | MH718420                                  | S. P. Dong 73 (HUTB)                               |  |
| H. umbellulifera Arènes                                | Cana, Phan Rang, Vietnam                      | MH718426                                  | K. Tan & S. J. Ling 3386 (HUTB)                    |  |
|  | Phan Rang, Vietnam                            | MH718430                                  | K. Tan & S. J. Ling 3399 (HUTB)                    |  |
|  | Nui Chua National Park, Phan<br>Rang, Vietnam | MH718428                                  | K. Tan & S. J. Ling 3385 (HUTB)                    |  |
| H. luzonica Merr.                                      | Luzon Island, Philippines                     | MH718425                                  | K. Tan, W. Q. Xiang & M. X. Ren 20191181436 (HUTB) |  |
|  | Palawan Island, Philippines                   | MH718432                                  | K. Tan, W. Q. Xiang & M. X. Ren 3305 (HUTB)        |  |
|  | Cebu Island, Philippines                      | MH718431                                  | K. Tan & W. Q. Xiang 3301(HUTB)                    |  |
| H. candicans Hook.                                     | Chiangmai, Thailand                           | MH718409                                  | K. Tan, S. P. Dong, & M. X. Ren 3328 (HUTB)        |  |
|  | Chomthong, Thailand                           | MH718411                                  | K. Tan, S. P. Dong, & M. X. Ren 3330 (HUTB)        |  |
| H. stellulifera Arènes                                 | NhaTrang, Vietnam                             | NhaTrang, Vietnam MH718429 K. Tan & S. J. |  |  |
| H. lushuiensis   | Lushui City, Yunnan, China                    | OR471605                                  | S. P. Dong 176 (HUTB)                              |  |
| S.P.Dong, K.Tan & M.X.Ren                              |   | OR471606                                  | S. P. Dong 177 (HUTB)                              |  |
|  |   | OR471607                                  | S. P. Dong 178 (HUTB)                              |  |
| Heteropterys brunnea<br>R.Sebast. & Mamede             | _   | OK284366                                  | RFAlmeida 579 (HUEFS)                              |  |
| Callaeum psilophyllum<br>(A.Juss.) D.M.Johnson         | -   | OK268022                                  | RFAImeida 734 (HUEFS)                              |  |
| Niedenzuella multiglandulosa<br>(A.Juss.) W.R.Anderson | -   | OK271417                                  | RFAlmeida 639 (HUEFS)                              |  |
| <i>Niedenzuella stannea</i><br>(Griseb.) W.R.Anderson  |   |   | Pott 1816 (HUEFS)                                  |  |

The sequencing results of ITS fragments were evaluated with PhyDE (Müller et al. 2010) for base confirmation and contiguous sequence editing. All sequences were manually aligned in MEGA v.7 (Kumar et al. 2016). Some erroneous sequencing results were excluded from the alignment range. The Bayesian inference (BI) and Maximum likelihood (ML) analyses were used in Phylosuite (Zhang et al. 2020) to construct the phylogenetic tree of Hiptage. The SYM+G4 model and the K2P+G4 model as the best-fit substitution model for ML and BI analysis, respectively, using ModelFinder (Kalyaanamoorthy et al. 2017) with Corrected Akaike Information Criterion (AICc). Bayesian Inference started with a random tree as a simulated tree, used a Markov chain Monte Carlo (MCMC) to run simulations for 10 million generations and sampled every 1000 generations, and was performed using MrBayes v3.2.5 (Ronquist et al. 2012). The first 2500 trees (25% of the total trees) were discarded as burn-in samples. The maximum likelihood (ML) analyses were accomplished with IQ-TREE v.2.0.6 (Nguyen et al. 2015) with 1000 bootstrap replicates. The final constructed phylogenetic tree was visualized in FigTree v.1.4.3 (http://tree.bio.ed.ac.uk/software/figtree/).

# **Results**

The aligned matrix of ITS sequences consisted of 690 bp, of which 466 sites were identical, 132 (19.1%) were parsimony informative, and 92 parsimony-uninformative variable characters. The phylogenetic analysis showed that Hiptage is a monophyletic group (PP/BS=1/100), with H. stellulifera (PP/BS=1/100) being the first lineage to diverge, consistent with previous studies (Tan et al. 2019; Almeida and van den Berg 2022). The five samples of the proposed new species, H. stenopterum, formed a clade with strong support (PP/BS = 0.79/94) sister to a well-supported subclade alongside H. incurvatum (PP/BS=0.90/91) (Fig. 3). The results of molecular phylogenetics align with morphological observations, with the new species closely resembling H. incurvatum due to the presence of multiple glands. However, H. stenopterum is distinguished by its oblanceolate wings, a more significant number of calyx glands, and branchlets that are densely covered with rusty tomentose. Other features, like pedicels, differentiate the two species, as detailed in Table 2. The new species is also similar to H. lushuiensis due to the elliptic leaf blade and lanceolate bracteoles. However, there are significant discrepancies between the morphological and molecular phylogenetic findings (Fig. 2, Table 2). Especially in phylogenetics, H. lushuiensis was resolved as sister to H. minor (PP/BS = 1/99) (Fig. 2).

| Character                 | H. stenopterum  | H. incurvatum   | H. lushuiensis   | H. benghalensis  |
|---------------------------|---|---|--|--|
| Leaf blade                | elliptic to oblong, 4.0–12.0 ×<br>2.0–5.0 cm, 2 glands  | elliptic, 6−12 × 5−4.5 cm,<br>10−16 glands  | elliptic, 9–16 × 3.5–5.0<br>cm, 2 or more glands at<br>the base  | oblong, elliptic-oblong, or<br>ovate-lanceolate, 9–18 ×<br>3–7 cm, 2 glands                            |
| Branchlet                 | densely rusty tomentose   | white to grey sericeous   | white to grey sericeous  | densely yellowish brown or<br>silver-gray sericeous  |
| Bracteole                 | lanceolate, ca. 0.5 cm long   | lanceolate,<br>0.3–0.5 cm long  | lanceolate,<br>ca. 1.5 mm long   | acute, 0.2–0.4 cm long   |
| Pedicel                   | yellow-brown sericeous,<br>1.5–2.0 cm long  | white sericeous,<br>1.5–2.5 cm long   | white sericeous,<br>ca. 1.5 cm long  | sericeous, 0.8-2.5 cm long   |
| Calyx gland               | 10(-12), two large, ca. 3.0 ×1.0<br>mm, basally coalescent two<br>smaller adnate to the apex of the<br>two big glands separately, 0.4–<br>0.5 mm diam.; remaining glands<br>1.8–2.0 × 0.8–1.0 mm, oblong;<br>not decurrent to the pedicel | 4-(6), two large, ca. 3.0 ×<br>1 mm, basally connate,<br>remaining glands 0.4–0.5<br>mm diam., round; not<br>decurrent to the pedicel | 2, ca. 1 mm diam., free,<br>sometimes with addition-<br>al smaller glands on the<br>other sepals, not decur-<br>rent along the pedicel | 1, very large, oblong, lance-<br>olate to oblanceolate; more<br>or less 1/2 adnate onto the<br>pedicel |
| Sepal                     | elliptic to oblong, ca. 0.5 cm long   | elliptic to oblong, ca. 0.5<br>cm long  | elliptic, 0.4–0.5 cm long  | broadly elliptic or ovate,<br>0.5–0.6 cm long  |
| Petal                     | suborbicular, white to light white-<br>pink, 1.0–1.5 × 0.8–1.2 cm   | suborbicular, white to light white-pink, ca. 1 × 0.8 cm   | suborbicular, pink,<br>ca. 1 cm long   | ovate-oblong to suborbicu-<br>lar, white, ca. 1 cm long  |
| Claw                      | 1 mm long, pubescent  | 1 mm long, pubescent  | 1 mm long, pubescent   | 1–2 mm long, glabrous  |
| Posterior<br>lateral wing | oblanceolate, ca. 4.2 × 0.8 cm  | ovate, ca. 3.6 ×1.3 cm  | ovate, ca. 3.5 × 1.3 cm  | oblong, elliptic or<br>obovate-lanceolate,<br>3–5 × 1–1.6 cm   |
| Anterior<br>lateral wing  | lanceolate to linear, straight,<br>ca. 2.5 × 0.4 cm   | lanceolate, arcuate<br>back to the middle,<br>ca. 2.3 × 0.7 cm  | lanceolate,<br>ca. 2.0 × 0.9 cm  | lanceolate-oblong,<br>1.5–3 cm long  |

**Table 2.** Morphological comparison of key characteristics in *H. stenopterum*, *H. incurvatum*, *H. lushuiensis*, and the most widespread *H. benghalensis*.

### Discussion

The zygomorphic, mirror-image, and floral structure of *Hiptage* represents a distinct evolutionary trait of biological significance that promotes adaptability (Ren et al. 2013; Qian et al. 2016). Currently, the presence, shape, and number of calyx glands, as well as their attachment to the pedicel, are critical diagnostic features for species identification in Hiptage (Sirirugsa 1991; Srivastava 1992; Chen and Funston 2008; Yang et al. 2018; Tan et al. 2019; Almeida and van den Berg 2022). However, Almeida and van den Berg (2022) contend that the presence and number of calyx glands in Hiptage are highly homoplasic and unsuitable for circumscribing infrageneric ranks. Calyx glands in Hiptage might be an evolutionary adaptation to attract myrmecophilous interactions for herbivore defense (Ren et al. 2013; Qian et al. 2016). Therefore, the absence and number of calyx glands may be related to local herbivorous insects, which are a significant factor in promoting speciation (McCall and Irwin 2006; Ramos and Schiestl 2019). Based on long-term field observations, we believe that although there is a slight probability of variation in the number of calyx glands, the overall characteristic remains relatively stable. In summary, we believe that the absence and number of calyx glands still hold significance in the infrageneric classification of *Hiptage*. However, it should be properly carried out in future phylogenetic studies to establish a new monophyletic infrageneric classification system.

Morphologically, *H. stenopterum* shares specific characters with *H. incurvatum* and *H. lushuiensis* in having elliptic leaf blades, lanceolate bracteoles, white to light pink flowers, and suborbicular petals. Based on the phylogeny tree, *H. incurvatum* is closely related to the new species, while *H. lushuiensis* clusters with *H. minor*, which has non-reflexed petals. Not only do the petals differ in posture, but there are also significant morphological differences between *H. lushuiensis* and *H. minor* such as the number of calyx and leaf blade glands, and leaf size (Chen and Funston 2008; Dong et al. 2020). Their clustering together might be due to the limited genetic information from just the ITS region and more comprehensive molecular data will be needed in the future to explain this curious relationship.

Malpighiaceae is characterized by an unparalleled diversity of winged fruits in angiosperms (Anderson et al. 2006; Manchester and O'Leary 2010; Tan et al. 2018). Winged mericarps are an adaption for wind dispersal of fruits (Tan et al. 2018), suggesting that such morphological adaptations have significantly facilitated long-distance dispersal and speciation (Davis et al. 2001, 2002; Tan et al. 2018, 2019). Notably, the wings of *H. stenopterum* distinctly deviate from its phylogenetically proximate taxa, *H. incurvatum*. Moreover, these two taxa are partitioned by the Hengduan Mountains, implying that differing aerodynamic conditions, perhaps governed by localized wind patterns, might have driven morphological divergence. Furthermore, the type localities of *H. stenopterum* and *H. incurvatum*, encircled by high mountains and deep gorges, constitute a distinct isolated habitat, which restricts gene flow and facilitates speciation.

#### Taxonomy

#### Hiptage stenopterum K.Tan & M.X.Ren, sp. nov.


urn:lsid:ipni.org:names:77326071-1 Fig. 1

**Diagnosis.** *Hiptage stenopterum* is most similar to *H. incurvatum* K.Tan & M.X.Ren by branchlets densely rusty tomentose (vs white to grey sericeous), leaf blades with 2 glands near the base (vs 10-16 glands), 10(-12) calyx glands [vs 4 (-6)], the posterior lateral wing oblanceolate (vs ovate), anterior lateral wings straight, lanceolate to linear (vs arcuate back to the middle, lanceolate).

**Type.** CHINA. Yunnan Province: Lushui City, Laowo River, 25°50'08"N, 98°54'28"E, 1071 m alt., 2 Apr. 2019, *K. Tan 190402001* (Holotype: HUTB!; Iso-type: HUTB!, IBK00450922!).

Description. Woody shrubs; young branches densely rusty tomentose, hairs adpressed, older twigs glabrous, with white or greenish lenticels, rounded, coarse warts dotted. Leaves opposite; stipules absent; petiole ca. 0.5 cm long, round, tomentose, with yellowish brown hairs, eglandular; leaf blades 4.0-12.0 × 2.0-5.0 cm, coriaceous, elliptic to oblong; young leaves densely rusty tomentose on both surfaces; mature leaves green, glabrous, base obtuse or broadly cuneate, margin plane, apex acuminate, abaxially often with 2 marginal glands near the base; lateral veins in 5-8 pairs, both surfaces prominently. Thyrses, terminal or axillary; main axis 4.0-13.0 cm long, rusty tomentose; peduncle 1.0-2.5 cm, rusty sericeous; bracteoles ca. 0.5 cm long, lanceolate. Flowers white to slightly pink; pedicels 1.5-2.0 cm long, densely rusty tomentose; sepals 5,  $4.5-5.5 \times 1.5-2.5$  mm, elliptic to oblong, apex obtuse, margin slightly revolute, abaxially densely rusty tomentose, adaxially glabrous. Calyx glands 10(-12), prominent, not decurrent to the pedicel, often 1 pair of glands at base abaxially; two large, 2.3-2.8 × 0.8-1.2 mm, connate at the base, two smaller glands, 0.4-0.5 diam., rounded, adnate to the apex of the two larger glands separately; remaining glands small and free, 0.5-0.6 × 0.8-1.0 mm, oblong, attached to the margins of other sepals, occasionally one or two glands lacking. **Petals** 5,  $1.0-1.5 \times 0.8-1.2$  cm, white to light white to pink, basally vellow, extremely reflexed, suborbicular, margin ciliate, claws ca. 1 mm long, base subcordate to rounded, apex roundish, abaxially densely white tomentose, adaxially glabrous. Stamens 10, basally fused or free, glabrous, differing in size, pollen sacs rimose; one larger, filament 10-12 mm long, yellowish green, circinate, anther oblong, 1.8-2.0 × 0.7-1.0 mm; 9 smaller stamens, filament 4-6 mm long; anthers oblong, 1-1.3 × 0.7-0.9 mm. Ovary ca. 2 mm in diam., ovoid, white to rusty tomentose; style 1, yellowish green, 10-13 mm long, slightly curved upwards, deflected either to the left or right side, glabrous; stigma apical. Mericarps 3, wings pink with yellow-green base, rusty sericeous, posterior lateral wing  $3.8-4.5 \times 0.7-0.9$  cm, oblanceolate, apex roundish or lobed slightly, base obtuse, anterior lateral wings 2.4-3.0 × 0.3-0.6 cm, lanceolate to linear; areole ca. 4-6 mm, approximately triangular. Seeds angular-globose, 3-5 mm, dark yellow or brown.

Phenology. Flowering in March and fruiting from March to May.



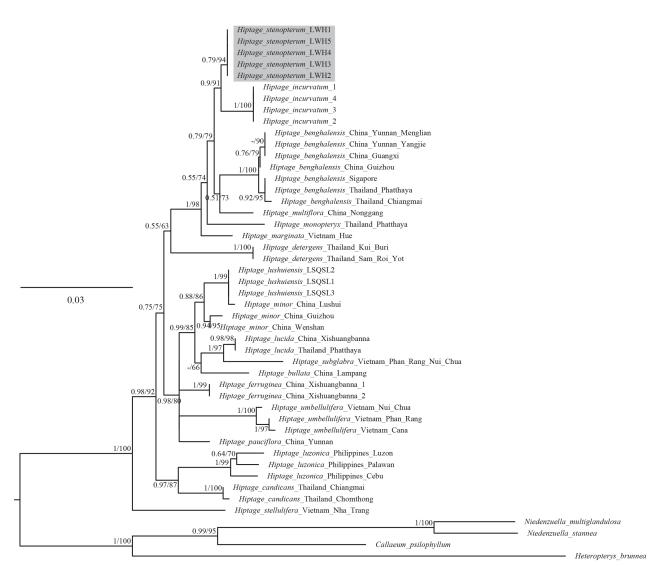
**Figure 1.** *Hiptage stenopterum* **A** habit **B** flowering branch **C** flower in side view **D** flowers in frontal view **E–G** calyx glands (**E** calyx glands with secretions attracting ants) **H** young branch (showing densely rusty tomentose) **I** petals **J** winged mericarp **K** young leaf. Photos **A**, **B** by M.X. Ren, **E** by T.T. Zhang, and **C**, **D**, **F–K** by K. Tan.

**Etymology.** Its specific epithet reflects the long and narrow mericarp wings of *Hiptage stenopterum*.

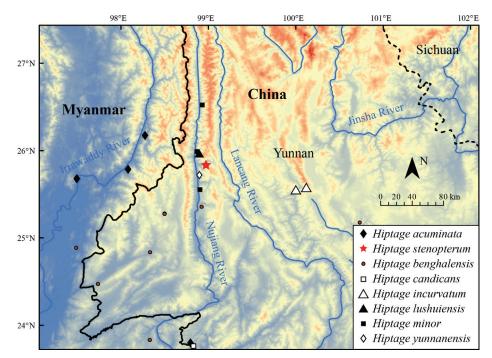
**Vernacular name.** Chinese: 狭翅风筝果(xiá chì fēng zhēng guǒ). The name' xiá chì' means its long and narrow wings, and 'fēng zhēng gǔo' is the Chinese name of *Hiptage*.

**Habitat and distribution.** *H. stenopterum* is only known from a valley of the Laowo River, a tributary of the Nujiang River, at an elevation ca. 1,000 m, near Lushui City, northwest of Yunnan Province, China (Fig. 2).

**Conservation status.** Since the only known population of *H. stenopterum* is in an entrenched valley of Nujiang River in the northwest Yunnan Province, we have not discovered the wild population outside of the abovementioned place, information known about the population status and natural distribution range of the new species is very limited. Currently, only about 20 individuals are found in the valley. Therefore, we suggest that the new species *H. stenopterum* should be considered Data Deficient (DD) according to current IUCN Red List Categories and Criteria (IUCN 2022).



**Figure 2.** Molecular phylogenetic tree of *Hiptage* based on ITS sequences. Bayesian posterior probability (PP) and ML bootstrap values (BS) are shown above branches as PP/BS (only shown if BS > 50%).



**Figure 3**. Distribution map showcasing the new species, *Hiptage stenopterum*, alongside the other seven species of the genus found in adjacent regions

# Acknowledgements

We thank the two anonymous reviewers and extend special thanks to the subject editor, Rafael Felipe de Almeida, for his thoughtful and constructive criticisms.

# **Additional information**

# **Conflict of interest**

The authors have declared that no competing interests exist.

# **Ethical statement**

No ethical statement was reported.

# Funding

This study was financially supported by the Hainan Provincial Natural Science Foundation of China (321QN185 & 422RC594), the Fund of Technology Innovation Alliance of Flower Industry (2020hhlm005), the Basic Research Fund of Guangxi Academy of Sciences (Grant No.CQZ-C-1901), and the Fund of Guangxi Key Laboratory of Plant Conservation and Restoration Ecology in Karst Terrain (No.22-035-26).

# Author contributions

All authors have contributed equally.

# **Author ORCIDs**

Tong-Tong Zhang <sup>(b)</sup> https://orcid.org/0009-0003-9812-2718 Shu-Yun Yang <sup>(b)</sup> https://orcid.org/0009-0000-8129-5194 Ke Tan <sup>(c)</sup> https://orcid.org/0000-0002-9036-163X Ming-Xun Ren <sup>(b)</sup> https://orcid.org/0000-0002-4707-2656

#### **Data availability**

All of the data that support the findings of this study are available in the main text.

# References

- Almeida RF, Morais IL (2022) Morphology of Malpighiaceae from Brazil Part 1
  Vegetative. Universidade Estadual de Goiás, Quirinópolis, 1–44. https://doi. org/10.29327/5176599
- Almeida RF, van den Berg C (2022) Biogeography and character-mapping of *Hiptage* (Malpighiaceae) corroborate Indochina's rainforests as one of the main sources of plant diversity in southeastern Asia. Nordic Journal of Botany 2022(4): e03464. https://doi.org/10.1111/njb.03464
- Anderson WR, Anderson C, Davis CC (2006) Malpighiaceae. University of Michigan, Ann Arbor. http://herbarium.lsa.umich.edu/malpigh/index.html [Accessed: July 28, 2023]
- Chen SK, Funston AM (2008) Malpighiaceae. In: Wu ZY, Raven PH, Hong DY (Eds) Flora of China (Vol. 11). Science Press, Beijing and Missouri Botanical Garden Press, St. Louis, 132–138.
- Davis CC, Anderson WR (2010) A complete generic phylogeny of Malpighiaceae inferred from nuclear sequence data and morphology. American Journal of Botany 97(12): 2031–2048. https://doi.org/10.3732/ajb.1000146
- Davis CC, Anderson WR, Donoghue MJ (2001) Phylogeny of Malpighiaceae: Evidence from chloroplast ndhF and trnL-F nucleotide sequences. American Journal of Botany 88(10): 1830–1846. https://doi.org/10.2307/3558360
- Davis CC, Bell CD, Mathews S, Donoghue MJ (2002) Laurasian migration explains Gondwanan disjunctions: Evidence from Malpighiaceae. Proceedings of the National Academy of Sciences of the United States of America 99(10): 6833–6837. https://doi.org/10.1073/pnas.102175899
- Dong S, Tan K, Ren MX (2020) A new species of *Hiptage* (Malpighiaceae) fr-om Nujiang Gorge, southwest China. Nordic Journal of Botany 38(3): e02436. https://doi. org/10.1111/njb.02436
- Doyle JJ, Doyle JL (1987) A rapid DNA isolation procedure for small quantities of fresh leaf tissue. Phytochemical Bulletin 19: 11–15.
- Gaertner J (1791) De Fructibus et Seminibus Plantarum (Vol. 2). Typis Guilielmi Henrici Schrammii, Tubinge, 169 pp. [tab. 116, f. 4]
- Hô PH (1992) Malpighiaceae. Câycó Viêtnam 2(1): 424-434. [Illustrated flora of Vietnam]
- IUCN (2022) Guidelines for Using the IUCN Red List Categories and Criteria. Version 15.1. https://www.iucnredlist.org/resources/redlistguidelines [Accessed October 2022]
- Jacobs M (1955) Malpighiaceae. In: Steenis CGGJ (Ed.) Flora Malesiana Ser. 1, 5(2). Noordhoff-Kolff, Djakarta, 125–145.
- Kalyaanamoorthy S, Minh BQ, Wong TKF, Haeseler AN, Jermiin LS (2017) ModelFinder: Fast model selection for accurate phylogenetic estimates. Nature Methods 14(6): 587–589. https://doi.org/10.1038/nmeth.4285
- Kumar S, Stecher G, Tamura K (2016) MEGA7: Molecular evolutionary genetics analysis version 7.0 for bigger datasets. Molecular Biology and Evolution 33(7): 1870–1874. https://doi.org/10.1093/molbev/msw054
- Manchester SR, O'Leary EL (2010) Phylogenetic distribution and identification of finwinged fruits. Botanical Review 76(1): 1–82. https://doi.org/10.1007/s12229-010-9041-0

- McCall AC, Irwin RE (2006) Florivory: The intersection of pollination and herbivory. Ecology Letters 9(12): 1351–1365. https://doi.org/10.1111/j.1461-0248.2006.00975.x
- Müller K, Müller J, Quandt D (2010) PhyDE: Phylogenetic Data Editor, version 0.9971. http://www.phyde.de/index.html
- Nguyen LT, Schmidt HA, Von Haeseler A, Minh BQ (2015) IQ-TREE: A fast and effective stochastic algorithm for estimating maximum-likelihood phylogenies. Molecular Biology and Evolution 32(1): 268–274. https://doi.org/10.1093/molbev/msu300
- Niedenzu F (1924) Malpighiaceae palaeotropicae II. Verzeichnis der Vorlesungen an der Akademie zu Braunsberg im Sommer 1924, 1–19.
- Qian ZN, Meng QW, Ren MX (2016) Pollination ecotypes and herkogamy variation of *Hiptage benghalensis* (Malpighiaceae) with mirror-image flowers. Biodiversity Science 24(12): 1364–1372. https://doi.org/10.17520/biods.2016248 [in Chinese with English abstract]
- Ramos SE, Schiestl FP (2019) Rapid plant evolution driven by the interaction of pollination and herbivory. Science 364(6436): 193–196. https://doi.org/10.1126/science. aav6962
- Ren MX (2015) The upper reaches of the largest river in Southern China as an "evolutionary front" of tropical plants: Evidences from Asia-endemic genus Hiptage (Malpighiaceae). Collectanea Botanica 34: e003. https://doi.org/10.3989/co-llectbot.2015. v34.003
- Ren MX, Zhong YF, Song XQ (2013) Mirror-image flowers without buzz pollination in the Asia-endemic *Hiptage benghalensis* (Malpighiaceae). Botanical Journal of the Linnean Society 173(4): 764–774. https://doi.org/10.1111/boj.12101
- Ronquist F, Teslenko M, van der Mark P, Ayres DL, Darling A, Höhna S, Larget B, Liu L, Suchard MA, Huelsenbeck JP (2012) MrBayes 3.2: Efficient Bayesian phylogenetic inference and model choice across a large model space. Systematic Biology 61(3): 539–542. https://doi.org/10.1093/sysbio/sys029
- Sirirugsa P (1991) Malpighiaceae. In: Smitinand T, Larsen K (Eds) Flora of Thailand (Vol.5, Part 3). The Forest Herbarium, Royal Forest Department, Bangkok, 272–299.
- Srivastava RC (1992) Taxonomic revision of the genus *Hiptage* Gaertner (Malpighiaceae) in India. Candollea 47: 601–612.
- Sujana KA, Vadhyar RG (2020) *Hiptage laxiflora* (Malpighiaceae), a New Species from Southern India. Annales Botanici Fennici 58(1–3): 27–31. https://doi.org/10.5735/085.058.0105
- Sun Y, Skinner DZ, Liang GH, Hulbert SH (1994) Phylogenetic analysis of Sorghum and related taxa using internal transcribed spacers of nuclear ribosomal DNA. Theoretical and Applied Genetics 89(1): 26–32. https://doi.org/10.1007/BF00226978
- Tan K, Dong SP, Lu T, Zhang YJ, Xu ST, Ren MX (2018) Diversity and evolution of samara in angiosperm. Acta Phytoecologica Sinica 42(8): 806–817. https://doi.org/10.17521/cjpe.2018.0053 [In Chinese with English abstract]
- Tan K, Zeng HL, Dong SP, Ren MX (2019) Molecular phylogeny of *Hiptage* (Malpighiaceae) reveals a new species from southwest China. PhytoKeys 135: 91–104. https://doi.org/10.3897/phytokeys.135.37011
- Wei YG (2018) The distribution and Conservation Status of Native Plants in Guangxi, China. China Forestry Publishing House, Beijing, 221 pp.
- Wei YG, Do TV, Wen F (2022) A checklist to the plants of northern Vietnam. China Forestry Publishing House, Beijing, 251–252.

- Yang B, Ding HB, Li JW, Tan YH (2018) Two new species of *Hiptage* (Malpighiaceae) from Yunnan, Southwest of China. PhytoKeys 110: 81–89. https://doi.org/10.3897/phytokeys.110.28673
- Zhang D, Gao F, Jakovlić I, Zou H, Zhang J, Li WX, Wang GT (2020) PhyloSuite: An integrated and scalable desktop platform for streamlined molecular sequence data management and evolutionary phylogenetics studies. Molecular Ecology Resources 20(1): 348–355. https://doi.org/10.1111/1755-0998.13096